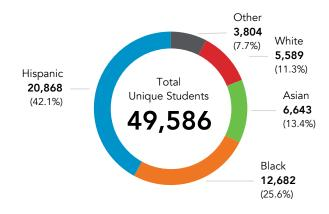


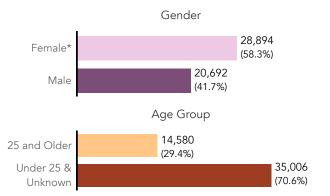
Houston Community College

Fast Facts Fall 2024

Regular Term Official Day

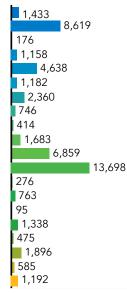
Credit Student Headcount



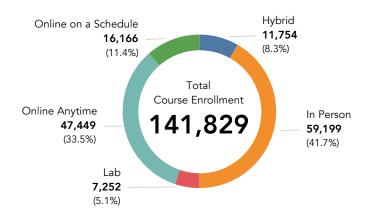


Student's Declared Academic Plan by Center of Excellence

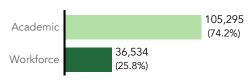




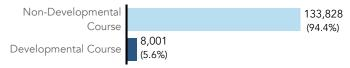
Credit Course Enrollment



Academic or Workforce Courses



Developmental Education Courses

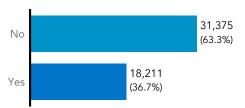


Top Courses by Enrollment

1	Composition I	11,480	8.1%
2	United States History I	7,209	5.1%
3	Learning Framework	6,871	4.8%
4	Federal Government	4,841	3.4%
5	College Algebra	3,451	2.4%
6	Human Anatomy & Physiology I	3,043	2.1%
7	General Psychology	3,040	2.1%
8	Composition II	3,034	2.1%
9	Texas Government	2,700	1.9%
10	A & P Laboratory I	2,365	1.7%
	United States History II	2,365	1.7%
12	General Chem I	1,924	1.4%
13	Principles of Macroeconomics	1,845	1.3%
14	Business Principles	1,698	1.2%
15	Mathematics for Bus. & Soc.Sci	1,668	1.2%
16	Integrated Read/Write for ENGL	1,620	1.1%
17	Art Appreciation	1,617	1.1%
18	Introduction to Philosophy	1,578	1.1%

^{*} This group includes intersex and unknown students, combined for privacy.

Pell Recipients

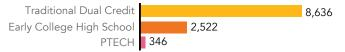


Developmental Students



- 72% of our students report working for pay in a typical week. (1)
- 57% provide care for parents or children in a typical week. (1)
- 48% of students' first language is not English. (1)

Unique Students by Dual Credit Type



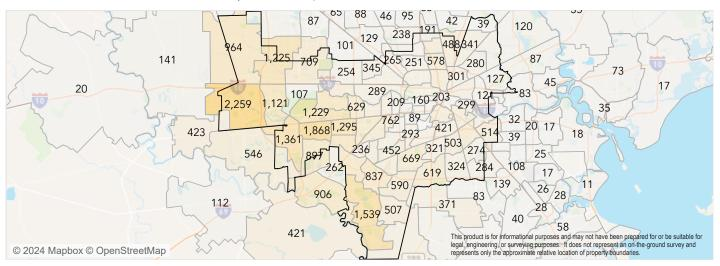
Awards in the 2022–2023 Academic Year

Core Completion	3,704	
Associate's (AA)	2,141	
Associate's (AS)	1,495	
Associate's (AAS)	1,428	
Certification Level 1	1,322	
Marketable Skill	951	
Certification Level 2	224	
Associate's (AAT)		
Advanced Technical Certificate		
Certification Level 3		

Students' Top 4 ISDs by Attendence Areas

1	Houston ISD	40.5%	20,084
2	Fort Bend ISD	14.7%	7,307
3	Katy ISD	13.1%	6,497
4	Alief ISD	10.1%	5,030

Unique Students by ZIP Codes with at least 10 Enrolled



Unique International Students by Country with at Least 10 Enrolled

